

38 McDowell Street, Welshpool, Western Australia 6106

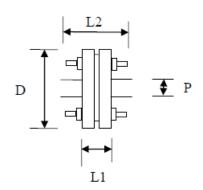
Telephone: 1300 798 279 or +61 8 9251600 Fax: +61 8 9350 9286

Email: sales@klinger.com.au or exports@klinger.com.au

http://www.klinger.com.au

## Enquiry forms Spray Shields

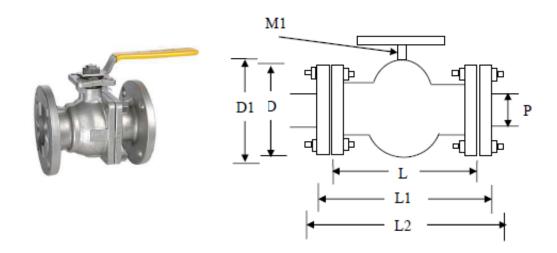
Flange Safety Spray Shield Dimensional Data FLG01



Qty	Size	Rating	P	D	L1	L2
			Pipe OD	Flange	F-F	Bolt Length
			•	OD	Overall	(if longer than
					Width	normal)
<u> </u>	<del>                                     </del>					



## Custom Valve Safety Spray Shield Ball Valves-Flanged End. Drawing# BVF01



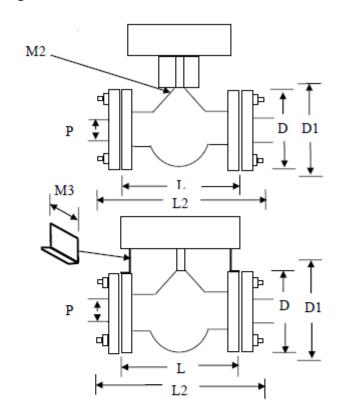
Qty	Size	Rating	P	D	D1	L	L1	L2	M1
			Pipe OD	Flange OD	Valve Body OD (if larger than flange OD	Valve Length	Overall Width	Bolt Length	Stem Diameter



## Flange Safety Spray Shield Dimensional Data for Valve Shields Ball Valves-Actuated-Flanged End Drawing# BVF-A01





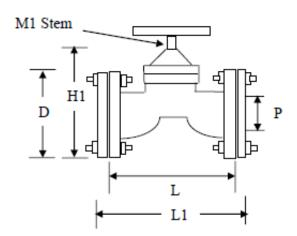


Qty	Size	Rating	P	D	D1	L	L2	M1	M2	M3
			Pipe OD	Flange OD	Valve Body OD (if larger than flange od)	Valve Length	Bolt Length	Stem Diameter	Width x length (under bracket)	Mounting Bracket Width
						·				



## Safety Spray Shield Dimensional Data for Valve Shields Diaphragm Valves-Flanged End Drawing# DV-01



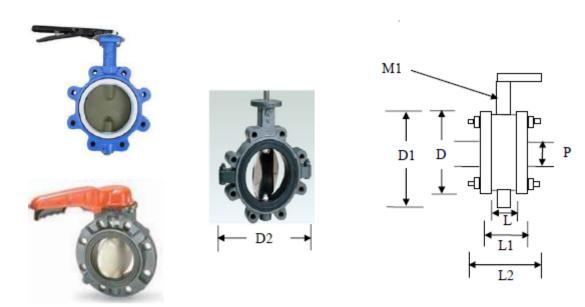


### Dimensional Data (minimum dimensions needed)

Qty	Size	Rating	P Pipe OD	D Flange OD	L Valve Width	L1 Overall Width	H1 Valve Height	M1 Stem Diameter or Width x Length



## Valve Safety Spray Shield Dimensional Data Request Butterfly Valves-Wafer & Lug Style Drawing# BFV02



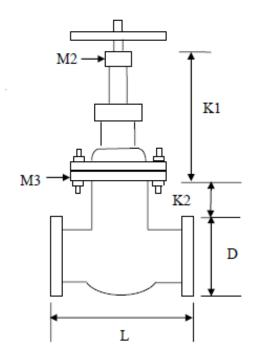
Qty	Size	Rating	P	D	D1	D2	L	L1	L2	M1	M1
			Pipe OD	Flange OD	Valve Body OD (if extends beyond flange od at bottom)	Valve Body Width (if extends beyond flange od at sides)	Valve Width	Overall Width	Bolt Length	(Round) Neck Diameter	(Non-round) Neck Width x Depth



### Bonnet Safety Spray Shields Dimensional Data for Bonnet Shields Gate Valves & Globe Valves Drawing# GTV01







Dimensional Data (minimum dimensions needed)

Qty	Size	Rating	D	K1		M2		M3
					Upper		Bonnet Flange	
			Flange OD	Bonnet Height	Round	Rectangular	Round	Rectangular
			OD	Height	OD	Width x length	OD	Width x length

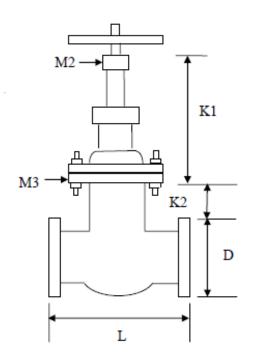
Note: Flange Shields not included as component of Bonnet Shields, and must be ordered separately.



## Bonnet Shield & /Valve Body Shield Combo Safety Spray Shield Dimensional Data Chart Gate Valves & Globe Valves Drawing# GTV02





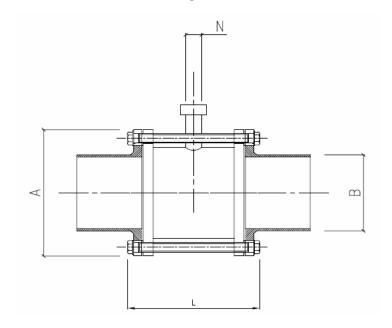


### Dimensional Data (minimum dimensions needed)

Size	Rating	D	K1		M2		M3
	_			Ţ	Upper		net Flange
		Flange OD	Bonnet Height	Round	Rectangular	Round	Rectangular
			Ü	OD	Width x length	OD	Width x length
	Size	Size Rating	Flange	Flange Bonnet	Flange Bonnet Round OD Height	Flange Bonnet Round Rectangular OD Height	Flange Bonnet Round Rectangular Round OD Height



# Flange Safety Spray Shield Dimensional Data for Flange with Nozzle



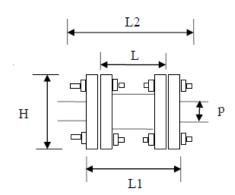
Qty	Size	Rating	А	В	L	N



## Flange Safety Spray Shield Dimensional Data for

### Expansion Joint/Bellows or Flex Hose with round flanges Drawing# EJR01

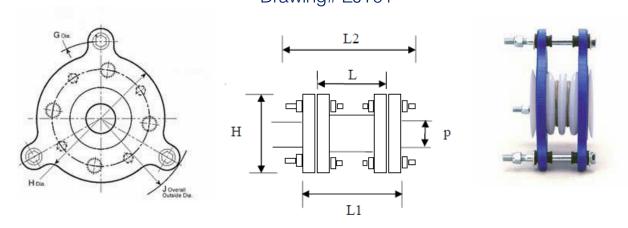




Qty	Size	Н	P	L	L1	L2
		Flange	Pipe OD	Joint	Overall	Bolt
		OD	OD	Length	Length	Length



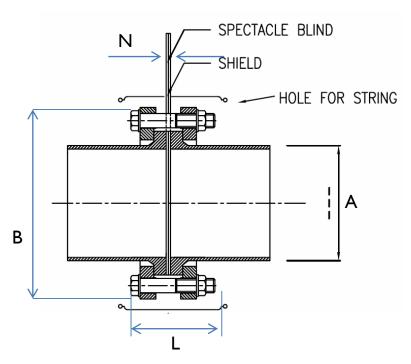
## Flange Safety Spray Shield Dimensional Data for Expansion Joint/Bellows with triangular flanges & external limit bolts Drawing# EJT01



Qty	Size	P	G	H	J	L	L1	L2
		Pipe	Bolt Circle	Flange	Overall	Joint	Overall	Bolt
		OD	Diameter	OD	Diameter	Width	Length	Length



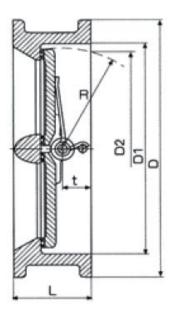
# Flange Safety Spray Shield Dimensional Data for Spectacle Blind Flanges



Qty	Size	Rating	Α	В	L	N	Width of handle



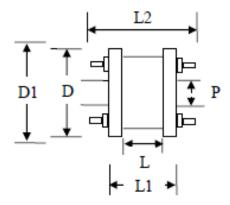
# Flange Safety Spray Shield Dimensional Data for Wafer Check valves



Qty	Size	Rating	D	L



Flange Safety Spray Shield Dimensional Data for Flange with spacer or Wafer Check Valve. Drawing# FLG02



	Cina	Datina	D	D	D1	L	T 1	1.0
Qty	Size	Rating	P. OD	D	D1		L1	L2
			Pipe OD	Flange	If larger	Extra Width	Overall	Bolt
				OD	than	(spacer,	Width	Length
					flange od	etc.)		



## Flange Safety Spray Shield Dimensional Data Special requirements

## Please provide sketch and sizes

Qty			